
Home Learning Support Counts

Year 6



At Literacy Counts, we have put together materials to support parents and teachers to continue learning at home. We are committed to supporting and helping you in the event of longer-term closures. Look out for weekly emails and support documents with some exciting activities to support your children from Reception all the way through to Year 6.



The Literacy Counts team

Content Counts

Home Learning Timetable Counts

A) Sentence Activity Counts

B) Reading Activity Counts

C) Writing Activity Counts

D) Spelling Activity Counts

Home Learning Timetable Counts

	Before 9am	9.00-10.00	10.00-11.00	11.00-12.00	Lunch	1.00-2.00	2.00-3.00	Bedtime
Monday	ur teeth and	m	Ð		ur lunch,		R	
Tuesday	bed, brush you	Counts free mes story.	: dog for a round the	ials, is <u>sure-</u>	idy up after yo	draw, dance, bake, ame.	nt topic, create	try a new one. Kee ommendations! @literacycounts1
Wednesday	ed, make your	e the Literacy or spelling gan write or tell a	i play in the garden, take the dog for a bike. vities – yoga, orienteering around the exercise classes for children.	fractions, decimals, and fun activities <u>:o.uk/school-closur</u> e	help with the preparation, tidy up after your lunch, ces and wash your hands.	paint, new g	activity based on your current topic, create search your local area.	e story or try a or our recomm tsconsult @lit ntsconsult
Thursday	Wake up! Have a wash and get dressed, make your bed, brush your teeth and eat your breakfast.	English time! Read your reading book, use the Literacy Counts free resources to play grammar or spelling games www.literacycounts.co.uk , write or tell a story.	č i ž	lue, nes a <u>wl.c</u>		and creative time! something with Lego, make a map, create a		Story time! Read your favourite bedtime story or try a new one. Keep checking our social media for our recommendations! facebook.com/literacycountsconsult @literacycounts1 Instagram.com/literacycountsconsult
Friday	Wake up! Have a wash and g eat your breakfast.	English time! Read your rea resources to www.literacy	Fresh air time! Go for a walk, play in t walk, ride your bike. Rainy day activities – y house, online exercise	Number time! Practise your place va percentages using gar <u>https://home.oxfordo</u> <u>resources/?region=uk</u>	Lunchtime! Set the table, hel clean all surfaces	Craft and cre Build someth code, make a	Topic time! Complete an a fact-file, res	Story time! Read your fay checking our facebook.cor Instagram.co

A) Sentence Activity Counts Adding Adverbials

Children are encouraged to use **adverbs** and **adverbial** phrases in their writing.

An adverb gives the reader more information about verbs, adjectives, other adverbs and clauses. E.g. The dog snarled angrily or The cave is extremely dark.

An adverbial phrase is when a group of words (a phrase) is used rather than a single adverb to modify clauses, i.e. they add more information about the main action taking place. E.g. The bat flew through the sky or I went for a stroll late at night.

A fronted adverbial is an adverb or an adverbial phrase that comes at the front of a sentence (it comes before the verb or action it is describing). It is always separated from the main clause with a comma.

E.g. Beneath the waves, thousands of fish swim or Nervously, she took her first step.

Cut up the adverbial card below. Ask your child to place them in three groups:

Adverbials that describe Place, eg. in the kitchen

Adverbials that describe Time, eg. the next day

Adverbials that describe Manner (how something is done) eg. without warning

Whilst reading, ask your child to find as many adverbials as they can (behind, cautiously, the next day etc). They could list them and add them to the correct group.





Place	Time	Manner
Next door	A long time ago	Anxiously
By the station	Some time later	With a heavy heart
Around the corner	Until then	Suddenly
In Japan	The next day	Happily
In the bin	Later	Hungrily

Write a summary of a story or a chapter from a story you have read. Include what happened in the story and how the character reacted. Can you use a range of adverbials whilst writing?

e.g. At the start of the chapter, the characters were lost on the forest. They huddled together anxiously, hoping the sunlight wouldn't fade.

Don't forget to share with Literacy Counts on **f** & **2**@LiteracyCounts1/. Prizes to be won!

Parenthesis

Parenthesis – a word, phrase or clause inserted into a sentence to add further detail or to clarify. When a parenthesis is removed, the sentence still makes sense on its own.

Sarah (my best friend) lives in the next street. The meadow (bursting with flowers) showed the first signs of spring.

The most common way to show parenthesis is to use brackets (as above) but you can also use commas and dashes:

The meadow, bursting with flowers, showed the first signs of spring. The meadow - bursting with flowers - showed the first signs of spring.

Can you find examples of parenthesis in the books you are reading?

Use the parenthesis resource on the next page. Cut up the boxes and decide which extra information (parenthesis) goes with each main clause.

Can you work out where the parenthesis would go? Experiment with brackets dashes and commas too!

Don't forget to share with Literacy Counts on **f** & **2**@LiteracyCounts1/. Prizes to be won!





- Consider which additional information would best match the main clause.
- Remember the punctuation either side of the parenthesis.

Main Clause	Parenthesis
l lost my phone yesterday.	as usual
Mrs Berry always smiles.	a Samsung
I was late for the train.	just down the road
Please ask my friend about the sleepover.	our teacher
The house has been empty for years.	for the last time
As we left the house I shed a tear.	filled with excitement
The children ran into the cinema.	Lisa Hughes

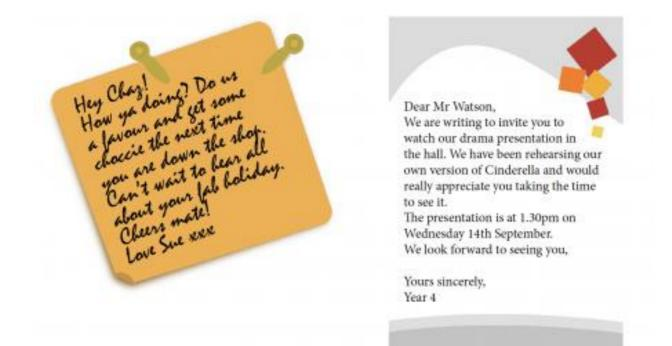
Can you write about the main character in a book you are reading, using parenthesis to add extra detail?

E.g. Sarah (the main character in my book) lives in a sleepy village in the North of England. She enjoys sport (tennis in particular) and reading.

Formal or Informal?

In Year 6 children are required to understand the difference between formal and informal language and to write both formally and informally.

Can you spot the differences between this informal letter to a friend and a letter to the headteacher?



Cut up the cards on the next page to identify which words and phrases are formal and which are informal. Can you sort them under the two headings: Formal and Informal?

Don't forget to share with Literacy Counts on **f** & **2**@LiteracyCounts1/. Prizes to be won!

Formal and Informal Language

Cut out the cards and match up the formal and informal writing. Consider use of contractions / slang etc.

Formal or Informal				
It is difficult to find an adequate definition of bravery.	Bravery is really hard to explain.	Her steadfast commitment to her friends was		
She was brill.	Rosemary was a remarkable lady.	She never let her friends down.		
We celebrate this remarkable individual.	Let's have a party for	Her accolades have been preserved in time		
Everybody remembers what she did	We believe that she made notable contributions	We think she did good things		

You can have fun at home using formal and informal words and phrases. At the dinner table you could try to talk using more formal language.

e.g. "Could you possibly pass me the salt for just a moment or two, if it's not too much trouble?"

Can you write for a range of formal and informal purposes? You could write letters to friends and family to keep in touch and this would be more informal. You might want to write a formal letter to your headteacher, your local **MP**, or write a formal news report.

Don't forget to share with Literacy Counts on **F** & **W**@LiteracyCounts1/. Prizes to be won!

B) Reading Activity Counts

You may want to use these question starters with your child to encourage them to explore their reading further: Vocabulary

• Find and copy one word that means...

- What does the word ... mean in this sentence?
- What does the phrase ... mean?
- Which of the following words is the closest in meaning to ... ?
- What does the word ... tell you about ... ?

Inference

- What makes you think that ... ?
- Explain what ... suggests about ... ?
- How can you tell that ... ?
- How do you know ... ?
- What does the word ... tell you about the character/setting/mood?
- Why were ... ?

Retrieval

- Summarise what happened in ...
- What else tells you ... ?
- Give me two reasons why ...
- What was revealed at the end of the story?
- Tell me two things you were told about ...

Prediction

- Do you think ... will happen? How does the text help you to decide this?
- What will happen next?
- What might the character's intentions be based on what you have already read?
- What does the last paragraph suggest about ... ?

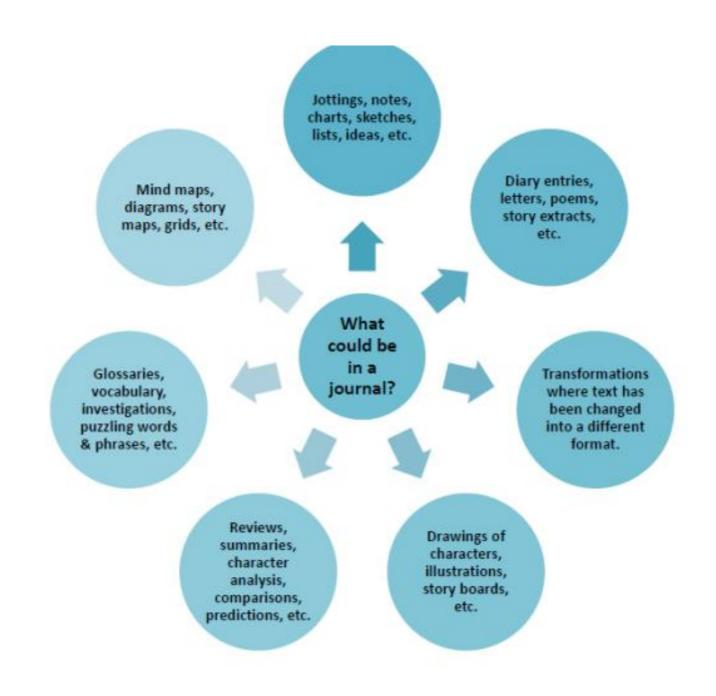
Visualisation

- Which sentence best describes ... ?
- Which of the pictures best represents ... ?
- From the description, where was the... /why was the... /how was the ... ?

Don't forget to share with Literacy Counts on **f** & **2**@LiteracyCounts1/. Prizes to be won!

Reading Journals

These are a good way to record thoughts and responses to any books that your child is reading. A nice book or journal can keep a record of their understanding and how they feel about the books they are reading.



Don't forget to share with Literacy Counts on **f** & **2**@LiteracyCounts1/. Prizes to be won!

Possible Reading Journal Activities

List the Main events in the story.	List the Characters from the story and draw a small picture of them.	Make a facts Chart or fact file about a Character.	Draw a timeline of the events in the story.	Make a list of the main places where the ac- tion in the story takes place.	Write an acrostic of the title naming events and characters.
Using ideas from the text, make a true or faise quiz for a friend.	Make a Chart showing who did what in the story an when.	Write a summary of the story in no more than 100 words.	Draw a story map illustrating the character's feelings.	Write and perform a short play based on the story.	Make a Cartoon strip showing the turning point in the story.
Write a newspaper report of your story from the point of view of a Character.	Compare 2 Characters in the story. How are they similar? Different?	Write a letter to the main CharaCter telling them about what others think / feel about them.	Design a new eye-catching front cover for the story.	Using speech bubbles, draw a conversation between two Characters from the story.	Write an alternative ending to the story.
Draw a story map showing one of the character's feelings.	Make a poster to advertise your book using a Clear layout and]liustration.	Find similes and metaphors in your book, illustrate them	Draw a picture of where the story is set as you imagine it to be from the description in the book	Make word banks of 'happy' and 'sad' words.	Think of a new title for the book and describe why you chose it.
Write a new 'blurb' for the back of your book.	Write your opinion of an issue in the book.	Draw a picture of a new friend for a character in the book. What qualities would they need?	Think of a tricky situation. What would your Character do?	Write a review of your story, what was your favourite part? Character? Description?	Find 25 adverbs the author uses in the book and illustrate 5 of them.

Don't forget to share with Literacy Counts on **f** & **2**@LiteracyCounts1/. Prizes to be won!

C) Writing Activity Counts

The Language of Persuasion

Gather a range of products from around the home and study the language. Which words and phrases have been used to encourage you to buy the products? You could also watch TV adverts for different products and consider the language of persuasion used by sellers.



Can you create an advert for a product in your house or a new product that you have designed, making it as persuasive as possible? Which words and phrases will you include to make someone want to buy? Share with friends and family – can you persuade them to buy your product?

Don't forget to share with Literacy Counts on **f** & **v**@LiteracyCounts1/. Prizes to be won!

All About Character



Place yourself in the shoes of one of the characters you have just read about and write a diary entry of a key moment from the story.

Try to choose a moment in the story in which the character has plenty of interaction and emotion to share in a diary entry.

Your diary entry should be around a page in length and contain information you learnt from the book when the character was in that specific place and time.

Remember, when you are writing a diary entry you are writing it from first person perspective. It is usually, but not always, written in present tense. You could try to ensure you are using informal words and phrases and include some parenthesis and adverbials to add extra detail.

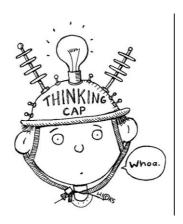
Don't forget to share with Literacy Counts on **f** & **2**@LiteracyCounts1/. Prizes to be won!

Thinking Differently

Choose 3 important events from the book you are reading and explain how you would have handled them differently to the characters in the story.

Explain how it may have changed the outcome of the story in either a small or major way.

Be insightful here and think of the cause and effect; sometimes your smallest action can have a major impact on others.



Don't forget to share with Literacy Counts on **f** & **2**@LiteracyCounts1/. Prizes to be won!

Information Texts

Create information texts based on areas of interest. It may be an animal, a hobby, a country where you have had a holiday.

Use the internet and books to gather information about the subject. Think about how you will group the information to create notes for different paragraphs. What might be the sub-headings be?

Look through a range of information books, focusing on how authors use organisational and presentation devices. Ask key questions, e.g. how did the author help us to read this the way they wanted us to? Note any features you think would help the reader when you create your own information texts. You may even want to sketch out ideas that could be used later.



Present your ideas as an information text. You could use a page of A4, a double page spread (A3) or make a leaflet.



A) Spelling Activity Counts

The word list for Year 5/6 is statutory. The list is a mixture of words children use a lot in their writing and those which they often misspell. In this section, you will find the Year 5/6 spelling list and ideas for activities to help you learn these words.

Don't forget to share with Literacy Counts on **f** & **S**@LiteracyCounts1/. Prizes to be won!

Year 5/6 Spelling List Counts

accommodate	communicate	equip	immediately	physical	sincerely
accompany	community	equipped	individual	prejudice	soldier
according	competition	equipment	interfere	privilege	stomach
achieve	conscience	especially	interrupt	profession	sufficient
aggressive	conscious	exaggerate	language	programme	suggest
amateur	controversy	excellent	leisure	pronunciation	symbol
ancient	convenience	existence	lightning	queue	system
apparent	correspond	explanation	marvellous	recognise	temperature
appreciate	criticise	familiar	mischievous	recommend	thorough
attached	curiosity	foreign	muscle	relevant	twelfth
available	definite	forty	necessary	restaurant	variety
average	desperate	frequently	neighbour	rhyme	vegetable
awkward	determined	government	nuisance	rhythm	vehicle
bargain	develop	guarantee	оссиру	sacrifice	yacht
bruise	dictionary	harass	occur	secretary	
category	disastrous	hindrance	opportunity	shoulder	
cemetery	embarrass	identity	parliament	signature	
committee	environment	immediate	persuade	sincere	

Y5 & Y6 Spelling Words Activities to support spelling practice:

- 1. Create rhymes and raps using spellings.
- 2. Make a crossword.
- Jumble word scramble focus words and reassemble the word.
 You could then scramble words for a partner.
- 4. Use arts and crafts to encourage spellings decorate words or present them in ways that help to convey their meaning.
- 5. Create a game of Word Bingo.
- 6. Word Heads attach a word to your head and ask a series of questions with yes/no answers. e.g. Am I a noun? Once you have guessed the word, you have to spell the word.
- 7. Speed write your words.

Don't forget to share with Literacy Counts on **f** & **v**@LiteracyCounts1/. Prizes to be won!

Word Wheel Activity

Write the challenges below on each section of the spinner. Use the spinner to play spelling games.

- Spelling bee spell the word out loud
- Draw it
- Act it out
- Synonym write 3 words that mean the same
- Antonym write the word with the opposite meaning
- Say it in a sentence write the sentence down

accommodate
accompany
according
achieve
aggressive
amateur
ancient
apparent
appreciate
attached
available
average
awkward
bargain
bruise

Don't forget to share with Literacy Counts on f& @LiteracyCounts1/. Prizes to be won!